

# GREENBRIER SPORTS WAGONS

GREENBRIER GREENBRIER DE LUXE

# GREENBRIER

# series features

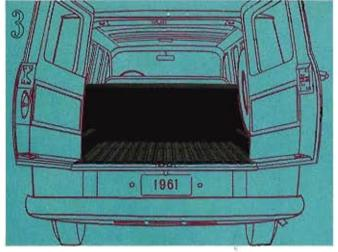
EXTERIOR—GREENBRIER Series identification nameplate on forward edge of front doors—Dual horizontal headlights—Horizontal air inlet louvers at side rear—Double side doors on right-hand side—Double rear doors—Two-position door opening (except front doors)—Dual electric parallel-action windshield wipers—Painted ventipane frames, wheel hub caps, and bumpers—Combined stop, tail, and directional signal lights—Rubber windshield molding—High quality synthetic enamel finish. GREENBRIER DE LUXE ADDITIONAL FEATURES Bright metal ventipane frames, wheel hub caps, bumpers, and windshield molding—Red plastic taillight insert.


INTERIOR—GREENBRIER Foam cushioned seat cushions—Vinyl headlining between roof bows—Combination pattern cloth and vinyl interior with painted door insert panels—Black rubber floor mats—Solid color instrument panel—Left-hand sun visor. GREENBRIER DE LUXE ADDITIONAL FEATURES Four custom interiors color-keyed to exterior—Foam cushioned seat backs and cushions (with thicker foam cushioning)—Full vinyl headlining—Vinyl trimmed door insert panels with distinctive bright moldings—Color-keyed vinyl-coated rubber floor mats—Two-tone instrument panel with anodized aluminum glove compartment trim plate—Cigarette lighter—Right-hand sun visor—Front and rear armrests—Rear dome light—Vinyl spare tire cover color-keyed to interior.

- Smart appearance and convenient, easy-to-reach controls, plus a generous-sized glove compartment are offered with the Greenbrier's instrument panel.
- Versatile full-width second seat is easily removed for greater cargo capacity. It can also be moved forward, facing to the front or reversed to face rearward.
- Nominally rated at 1,600 pounds capacity, the Sports Wagon offers 175.5 cubic feet of usable cargo space in a load compartment nearly 10 feet long, over five feet wide, and up to four and one-half feet high! Access to the rear deck area is through big, wide-swinging doors that can be fully opened for close-up loading.
- Huge right-side double door openings and low step height offer complete entrance ease for passengers or cargo. Left-side double doors are optional.
- Heavy-duty Greenbrier unitized body structure is similar in basic design and construction to the famous Corvair low-weight high-strength Monostrut body, and finished with durable, high-quality synthetic enamel.











# Greenbrier Sports Wagon exterior colors

#### 290 103 61102

#### TWO-TONE COMBINATIONS\*

	30	rie opreus	
R.P.O.		R.P.O.	
724	Romany Mercon	703	Neptune Green
714	Cardinal Red	710	Tempico Turquoise
725	Tahiti Coral	708	Balboa Blue
719	Yukon Yellow	707	Brigade Blue
718	Flaxon Yellow	723	Woodsmoke Blue
721	Pure White		
716	Omaha Orange	700	Jet Black

R.P.O.		R.P.O.
137	Romany Marcon & Cames White	731
740	Cardinal Red & Cameo White	727
743	Tahiti Coral & Cameo White	735
744	Yukon Yellow & Cameo White	736
729	Flaxen Yellow & Cemeo White	746
742	Omaha Grange & Cameo White	728
732	Woodland Green & Camen White	747

<sup>731</sup> Neptune Green & Cameo White
727 Tampico Turquoise & Cameo White
735 Balboa Blue & Cameo White
736 Brigade Blue & Cameo White
746 Woodsmoke Blue & Cameo White
728 Jet Black & Cameo White

Cameo White & Cardinal Red





GREENBRIER SPORTS WAGONS ILLUSTRATED IN ROMANY MAROON, AND WOODSMOKE BLUE & CAMEO WHITE

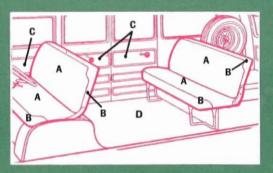
<sup>&</sup>quot;Second color used in insert area.

# GREENBRIER

### SPORTS WAGON

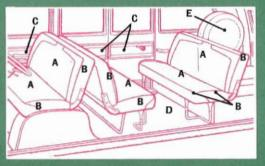
**Unlimited scope of practical** purpose . . . the ultra-versatile Greenbrier Sports Wagon-a completely new kind of Corvair for '61, offered with a choice of regular or de luxe trim and appointments. Here's a smartly styled business or pleasure car that's equally suited for payload or people. Six big doors offer easy entrance for bulky cargo or camping gear, or for nine passengers with the Sports Wagon's optional third seat.

# INTERIORS



#### **Greenbrier Interior**

A Medium-tone pattern cloth, B Medium-tone leather-grain vinyl, C Light-tone sidewall insert, D Black rubber mat.



#### Greenbrier De Luxe Interior.

A Medium-tone nylon-faced pattern cloth, B Dark-tone leathergrain vinyl. C Vinyl-coated sidewall insert, D Colored vinylcoated rubber mat, E Light-tone leather-grain vinyl.



SAFETY PLUS DRIVING EASE... More than 8 square feet of precisionground and polished Safety Plate Glass affords exceptional forward visibility through the Sports Wagon's high, wide windshield. Big 15-inch tandem-action, constant-speed electric wipers sweep nearly 36 of the windshield area, and never slow down or stop when accelerating. Two-speed electric wipers and a windshield washer unit combined are offered as optional equipment.



OPTIONAL THIRD SEAT—Quickly and easily converts the standard 6-passenger Sports Wagon for full 9-passenger use with 250 pounds of cargo load capacity remaining. Available on both Greenbrier and Greenbrier De Luxe.


SPORTS WAGON OF LUXE INTERIOR—Interior features of the Greenbrier De Luxe Sports Wagon include: Extra-heavy foam cushioned seats, dual sunshades, front and rear armrests, 2-tone instrument panel, vinyl headlining, vinyl-coated rubber floor covering, cigarette lighter, anodized aluminum glove compartment trim plate, spare tire cover, rear dome lamp, and vinyl trimmed door panel inserts with distinctive bright moldings.



Greenbrier Interior

Greenbrier

Greenbrier Interior in Dark and Medium Gray,







# CORVAIR OPTIONAL for top convenience, comfort, and safety

# equipment

- NEW FORCED-AIR HEATER—High efficiency forced-air heater and defroster economically uses engine heat to warm interior, and exerts powerful windshield defrosting action for full-width vision. Multiple-duct design affords effective heat distribution for both front and rear passenger areas. Available on all models including Greenbrier-
- SPARE TIRE LOCK—Helps prevent theft of spare tire from engine compartment stowage location. Uses same key as other locks. Available on all Sedan and Coupe models.
- 2-SPEED ELECTRIC WINDSHIELD WIPERS AND WASHER COMBINATION—Offers either a fast or slow wiper speed to match driving conditions. Features a high-volume, positive-drive windshield washer which includes an automatic wash-and-dry action at the push of a button. Available on all models.
- HEAVY-DUTY GENERATOR—For use with special electrical equipment or heavy-demand operation. Low cut-in output for stop-and-go driving with prolonged engine idling. Builds up battery power quickly. Available on all models.
- REAR DOOR ARMRESTS—Comfortable door-pull type armrests featuring convenient built-in ashtrays are available on all 4-Door Sedans and Lakewood Station Wagons.
- GREENBRIER DOUBLE LEFT-HAND SIDE DOORS—Aids passenger entry and exit, and facilitates loading and unloading in close parking spaces. Promotes safety by permitting curbside loading from either side on one-way streets.

FOLD-DOWN REAR SEAT—Corvair's convenient fold-down rear seat converts quickly and easily to a clean, roomy cargo-carrying compartment. Standard on Monza Club Coupes and available on all other Sedan and Coupe models.

CUSHIONED INSTRUMENT PANEL—Resilient pad of shock-absorbing foam plastic covered in rich leather-grain vinyl, and precisely molded to instrument panel contours. Adds a luxury touch, and helps prevent annoying glare. Available on all except Greenbrier.

E-Z-EYE GLASS—For cooler, relaxing, comfortable driving, E-Z-Eye tinted glass helps shield out the sun's heat and glare. Reduces glare of oncoming car headlights, too, for safer, less fatiguing night driving. Available on all models except Greenbrier.

HEAVY-DUTY BATTERY—For extra-power reserve in extreme cold-weather starting, this optional 54-plate battery is available in all Corvair models. Rated at 42-ampere hours for extra power and long life.

WHEEL COVERS—Smart-looking, weather-resistant stainless steel wheel covers enhance the appearance of Greenbrier Sports Wagon models. Slotted design permits air flow through wheels to keep brakes cooler.

RADIOS

#### GREENBRIER AND GREENBRIER DE LUXE SPORTS WAGON OPTIONS

#### TRANSMISSIONS

Corvair Powerglide	R.P.O.	667
4-Speed Synchro-Mesh Transmission	R.P.O.	652

Manual Radio and Antenna..... F.O.A. 123

#### COMFORT—SAFETY—CONVENIENCE— APPEARANCE

Heater-Defroster F.U.A. 13
Forced-Air type
Heater-Defroster F.O.A. 12
Aircraft type
Greenbrier De Luxe Custem Equipment
Rear (Third) Seat. R.P.O. 361
Double Left-Hand Side Doors R.P.O. 645

Chrome-Plated Front and Rear Bumpers..... R.P.O. 393

Wheel Covers-Set of four..... F.O.A. 132

White Sidewall Tires-7.00 x 14 4-ply rating...... R.P.O. 647

Black Sidewall Tires-7.00 x 14 6-ply rating...... R.P.O. 648

# Includes Pushbutton Windshield Washer. Pushbutton Windshield Washer. F.O.A. 130 Twe-Tone Paint.....See Album page 96 for R.P.O. numbers HEAVY-DUTY EQUIPMENT Heavy-Duty Battery. R.P.O. 345 54-Plate, 40-Ampere hour rating Heavy-Duty Generator. R.P.O. 650 35-Ampere, low cut-in 4-DOOR SEDAN, CLUB COUPE, AND LAKEWOOD STATION WAGON OPTIONS POWER TEAMS

White Sidewall Tires-7.00 x 14 6-ply rating...... R.P.O. 674

2-Speed Electric Windshield Wiper..... R.P.O. 355

se-m.P. Super Turue-Mit Engine	W.E.O.	013
Corvair Powerglide	R.P.O.	360
4-Speed Synchro-Mesh Transmission	R.P.O.	651
Axle Ratio-3.55:1		693
Axie Ratio—3.89:1	R.P.O.	662

#### HEAVY-DUTY EQUIPMENT

Heavy-Duty Battery	R.P.O.	345
54-Plate, 40-Ampere hour rating.		
Heavy-Duty Generator	R.P.O.	650
35-Ampere, low cut-in.		

#### COMFORT-SAFETY-CONVENIENCE-

ALL EVINANCE
Heater—Defrester F.O.A, 113 Forced-Air type.
E-Z-Eye Glass
2-Speed Electric Windshield Wiper
Fold-Down Rear Seat
De Luxe Body Equipment
Comfort and Convenience Equipment F.O.A. 120 Includes backup lights, outside rearview mirror, windshield washer, glove compartment light.
Rear Door Armrests
Instrument Panel Pad R.P.O. 427
Vented Wheel Covers—Set of Four F.O.A. 117 Standard on Monza.
White Sidewall Tires-6.50 x 13 R.P.O. 661
White Sidewall Tires—7.00 x 13
Spare Tire Leck
Two-Tone Paint

Manual Radio and Antenna..... F.O.A. 103

Pushbutton Radio and Antenna..... F.O.A. 104

# **GREENBRIER DE LUXE SPORTS WAGON**



White Leather Grain Vinyl Med, Gray Pattern Cloth



White Leather Grain Vinyl Med. Green Pattern Cloth



White Leather Grain Vinyl Med, Blue Pattern Cloth



White Leather Grain Vinyl Red Pattern Cloth

# GREENBRIER DE LUXE SPORTS WAGON

R1206 W/RPO 431 GREENBRIER DE LUXE

	INTERIORS	EXTERIORS	
_		SOLID	TWO-TONE
0	GRAY Part of RPO 431	Romany Maroon, Tahiti Coral, Yukon Yellow, Flaxen Yellow, Omaha Orange, Tampico Turquoise	Romany Maroon & Cameo White, Tahiti Coral & Cameo White, Yukon Yellow & Cameo White, Flaxen Yellow & Cameo White, Omaha Orange & Cameo White, Tampico Turquoise & Cameo White
0	BLUE Part of RPO 431	Balboa Blue, Brigade Blue	Balboa Blue & Cameo White, Brigade Blue & Cameo White
0	1 31 (31 11 ) 431	brigade blue	brigade blue d carries write
0	GREEN	Woodland Green,	Woodland Green & Cameo White,
0	Part of RPO 431	Neptune Green	Neptune Green & Cameo White
0	RED Part of RPO 431	Woodsmoke Blue,	Woodsmoke Blue & Cameo White,
0		Jet Black, Cardinal Red, Pure White, Cameo White	Jet Black & Cameo White, Cardinal Red & Cameo White, Cameo White & Cardinal Red

Note: For Greenbrier exterior color samples see Color Section of 1961 Truck Data Book.

## **GREENBRIER SPORTS WAGON**

DK. AND MED. GRAY



Dk. Gray Leather Grain Vinyl Med. Gray Pattern Cloth

$\mathbb{Q}_{\mathbb{Z}}$	0			
0	0			
0	0			
0	0	GREENBR	IER SPORTS W	AGON
0	0	R1206 GREENE	BRIER	
0	0			
0	0			
0		INTERIORS	EXTERIORS	- H
$\circ$			SOLID	TWO-TONE
	0	GRAY	Romany Maroon,	Romany Maroon & Cameo White,
0	0	Standard	Cardinal Red, Tahiti Coral, Yukon Yellow,	Cardinal Red & Cameo White, Tahiti Coral & Cameo White, Yukon Yellow & Cameo White,
0	0		Flaxen Yellow, Pure White, Omaha Orange, Woodland Green, Neptune Green,	Flaxen Yellow & Cameo White, Omaha Orange & Cameo White, Woodland Green & Cameo White, Neptune Green & Cameo White, Tampico Turquoise & Cameo White,
0	0		Tampico Turquoise, Balboa Blue, Brigade Blue, Woodsmoke Blue,	Balboa Blue & Cameo White, Brigade Blue & Cameo White, Woodsmoke Blue & Cameo White, Jet Black & Cameo White,
0	0		Jet Black, Cameo White	Cameo White & Cardinal Red
Q	0	Note: For Greenbrie	r exterior color samples see Colo	or Section of 1961 Truck Data Book,
0	0	8		
0	0	53		
0	0			